Factors Influencing Interannual and Intersite Variability in the Diet of *Trachypithecus francoisi*



Qihai Zhou • Zhonghao Huang • Xiansheng Wei • Fuwen Wei • Chengming Huang

Received: 31 August 2008 / Accepted: 3 June 2009 / Published online: 15 July 2009 © Springer Science + Business Media, LLC 2009

Abstract Comparative studies of the diet of the same species in different habitats, and over the long term, are essential to understanding a species' behavioral and ecological plasticity. Moreover, such studies can help researchers and managers evaluate a species' capacity to cope with changes in habitat quality resulting from natural processes or human disturbance, which is important for developing conservation strategies. We compared dietary data for François' langur (Trachypithecus francoisi) collected at Nonggang and Fusui Nature Reserves, Guangxi Province, China, over 2 separate study periods to evaluate interannual and intersite variation in diet. Young leaves were the preferred staple foods for langurs, whereas mature leaves and seeds served as fallback foods in response to seasonal shortage in the abundance of young leaves. Species composition of the diets and the percentage of feeding records for plant species varied between the 2 study periods. The langurs at both study sites fed selectively, and they did not base their diet simply on the abundance of plant species in the habitat. However, the plant species eaten by langur groups inhabiting the 2 different reserves were markedly different, and the top 10 food species eaten by the Fusui group showed no overlap with those eaten by the Nonggang group. The variation may be related to differences in forest composition resulting from different level of human disturbance. In summary, our results indicate that François' langurs exhibit a comparable dietary pattern both temporally and geographically, but there is marked interannual and intersite difference in species composition of the langur diet.

Q. Zhou \cdot Z. Huang \cdot X. Wei \cdot C. Huang (\boxtimes)

College of Life Science, Guangxi Normal University, Guangxi 541004, China e-mail: cmhuang@ioz.ac.cn

Q. Zhou e-mail: zhouqh@ioz.ac.cn

F. Wei · C. Huang Key Laboratory of Animal Ecology and Conservation Biology, Institute of Zoology, Chinese Academy of Sciences, Beijing 100864, China

Keywords Diet · Interannual variation · Intersite variation · François' langur

Introduction

Many studies have revealed considerable dietary variation among primate species (Bicca-Marques 2003; Campbell et al. 2007; Chapman and Chapman 1999; Chapman et al. 2002, 2006; Hanya et al. 2003; Harris and Chapman 2007; Olupot 1998; Tutin 1999). For example, whereas early researchers described colobines as folivorous, further study has shown that fruits and seeds contribute a large portion of the diet in most colobine species (Oates 1994; Yeager and Kool 2000). Even within a species and populations, marked dietary variation in terms of plant species and parts eaten may occur (Chapman et al. 2002; Guo et al. 2007; Harris and Chapman 2007). For example, Chapman et al. (2002) compared diet composition of 8 groups of *Procolobus badius* inhabiting different types of forest and documented considerable variation in the plant species and parts eaten. Much of the dietary variation reflects differences in the temporal availability and spatial distribution of food resources (Chapman et al. 2002). Moreover, increasing evidence documents marked long-term variation in a species dietary composition (Chapman et al. 2002; Li 2006; Olupot 1998; Tsuji et al. 2006). Comparative studies of the diet of the same species in different habitats, and over the long term, are therefore essential to understanding a species' behavioral and ecological plasticity. Moreover, such studies can help researchers and managers evaluate a species' capacity to cope with changes in habitat quality resulting from natural processes or human disturbance, which is important for developing conservation strategies (Chapman et al. 2002; Harris and Chapman 2007).

François' langurs (*Trachypithecus francoisi*) are an endangered colobine species, restricted to habitats characterized by karst topography ranging from the Red River in Vietnam across the Chinese border as far as the Daming Hills in Guangxi and Xingyi in Guizhou (Groves 2001). As a result of human activities, these limestone habitats have been modified, fragmented, and eliminated, and many populations are isolated in small island fragments (Li *et al.* 2007). Studies of the diet of François' langurs have documented seasonal changes in diet (Huang *et al.* 2008; Li *et al.* 2008; Luo *et al.* 2000; Zhou *et al.* 2006), but these studies are limited to ≤ 1 yr, and do not address the question of whether the diet shows long-term change. Studies of different groups have also shown differences in diet composition between different habitats (Huang *et al.* 2008; Li *et al.* 2008; Luo *et al.* 2006). However, the studies were limited to a single geographical region and used different methods for data collection, making comparisons difficult. Systematic comparative studies of the diet of François' langurs in different habitats are generally lacking, limiting our ability to determine their dietary flexibility.

We collected data on the diet of François' langurs at Nonggang and Fusui Nature Reserves, in Guangxi province, China to improve our understanding of the species' dietary flexibility. First, we examined interannual variation in dietary composition in 1 group at Nonggang Nature Reserve using data from 2 separate study periods. Second, we examined geographical variation in diet by comparing the diets of 2 groups inhabiting 2 reserves during the same study period.

Methods

Study Sites and Subjects

We studied 2 langur groups in Guangxi Province, China. We studied 1 langur group living in a 200-ha continuous forest at Nonggang Nature Reserve $(106^{\circ}42'-107^{\circ}4'E)$, 22°13'-22°33'N) in 2003-2004 and 2005-2006, and a second group living in a 25-ha limestone hill fragment at Fusui Nature Reserve (107°23'-107°41'E, 22°24'-22°36'N) in 2005–2006. The reserves are ca. 100 km apart (Fig. 1), and both consist of limestone hills, with altitudes ranging from 300 m to 700 m above sea level (Guangxi Forestry Department 1993). Annual rainfall was 977 mm (2003-2004) and 1373 mm (2005–2006) at Nonggang Nature Reserve (Huang et al. 2007; Zhou et al. 2006) and 1022 mm on average at Fusui Nature Reserve (Huang et al. 2008). There are 2 distinct seasons: a rainy season from April to September with >50 mm monthly rainfall and a dry season in the remainder of the year with <50 mm monthly rainfall. The habitats at both reserves are characterized as limestone seasonal rain forest (Guangxi Forestry Department 1993). However, as a result of human activities, the habitats at Fusui Nature Reserve have become highly fragmented and the vegetation on the limestone hills is severely disturbed (Huang 2002; Li and Rogers 2005). In contrast, the forest at Nonggang Nature Reserve is under limited anthropogenic pressure (Zhou et al. 2006).

A local field assistant monitored the focal group at Nonggang Nature Reserve from 2003 through 2006, allowing us to follow the same group during the 2 study periods. The size of the Nonggang group decreased from 12 individuals (4 adult males, 5 adult females, and 3 immatures) during 2003–2004 to 9 individuals (1 adult

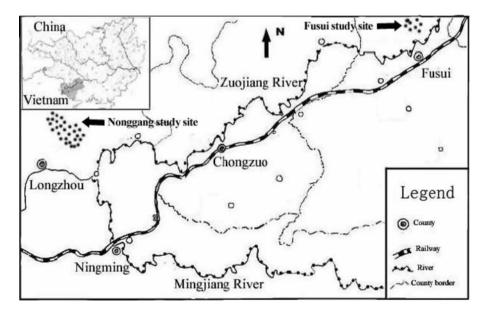


Fig. 1 Maps showing locations of Nonggang study site (right) and Fusui study site (left) where I studied the diet of François' langurs.

male, 5 adult females, and 3 immatures) during 2005–2006 as a result of group fission. The study group At Fusui Nature Reserve consisted of 1 adult male and 3 adult females during 2005–2006.

Data Collection

We made behavioral observations of the Nonggang group for 126 days in August 2003–June 2004 (7–18 days each month) and 126 days in October 2005–September 2006 (7–22 days each month) and of the Fusui group for 156 days in September 2005–August 2006 (10–15 days each month). We made few observations in July 2004 because many valley basins were flooded at Nonggang Nature Reserve, and follows were almost impossible. Thus, we used only 11 mo of data for analysis of interannual variation in diet.

Z.Q.H., H.Z.H., and W.X.S. collected behavioral data. To ensure consistent methodology, we conducted detailed training before we started collecting data. Each day, data collection began when the langurs were first encountered, and ended when they disappeared or entered the sleeping sites. We observed langurs with binoculars and a spotting scope at a distance of 10–200 m. We used scan sampling (Altmann 1974) with 15-min intervals. The scans lasted 5 min, followed by 10 min of inactivity until the next scan began. We recorded the activity of each individual seen during each scan. We watched each individual for 5 s after detection and recorded its predominant behavior during that interval. To avoid sampling bias toward certain individuals or a particular age-sex class, we tried to collect behavioral records on as many different individuals as possible during a scan so that all individuals in the focal group were included but we sampled no individual more than once. When the individual was feeding, we recorded plant species and parts eaten, e.g., mature leaves, young leaves, fruits, flowers, seeds, and petioles. We marked most plant species eaten and collected specimens for later identification.

We conducted vegetation surveys at the 2 study sites at the onset of behavioral data collection. We used a stratified random sampling method for placement of vegetation plots. We placed 13 plots (50×10 m) in the main study area of Nonggang Nature Reserve, including 4 at the valley basins and 9 on the hillsides. The plots covered most of the vegetation types described by Shu *et al.* (1988). Within the plots, we tagged all trees with ≥ 5 cm diameter at breast height (DBH) and measured DBH. We determined the limit of 5 cm from a pilot observation that showed that most foraging by langurs occurred in trees of this size and larger. We visually inspected all tagged trees (n=312) within the vegetation plots for the presence of young leaves, fruits, and flowers monthly to evaluate interannual variation in the abundance of potential food resources. We established 15 plots (20×20 m) in the Fusui study site: 5 on the hilltops and 10 on the hillsides. We recorded and measured each tree with ≥ 5 cm DBH within each plot.

Data Analysis

To examine the relative abundance and size of each species within vegetation plots, we calculated the dominance of each species by summing relative density, relative frequency, and relative coverage (Brower *et al.* 1990). We calculated the relative

density, relative frequency, and relative coverage for each species using the following formulae:

Relative density = number of stems of species i/total number of stems within all plots;

Relative frequency = number of plots of species i/total number of plots;

Relative coverage = sum of basal areas of species i/sum of basal areas of all species.

We expressed the relative abundance of different plant parts as the percentage of trees bearing the plant parts of interest each month, regardless of the size of the canopy (Britt *et al.* 2002; Estrada *et al.* 1999).

We excluded records for dependent infants and juveniles from analysis because they were not foraging independently, and infant and juvenile mouthing of prospective foods often cannot be differentiated from actual feeding. We calculated the percentage of different plant species in the diet of each focal group using the total feeding records. Similarly, we calculated the percentage of different plant parts in the monthly diet of the study group using monthly total feeding records. We used Wilcoxon signed-rank test to examine interannual and intersite variations in the overall pattern of use of different plant parts. We used Spearman rank correlation to test the relationship between the abundance and consumption of different plant species and parts. We used the Mann–Whitney U test to compare the monthly averages of the percentage of feeding records for various food items from 5 rainy season months versus 6 dry season months, as well as variations in forest composition of the 2 study sites. All tests were 2-tailed, with significance levels of 0.05.

Results

Interannual Variation in Diet

We collected 3668 feeding records for the Nonggang group during 2003–2004, of which there were 3528 of identified food items. During 2005–2006, we collected 1599 feeding records for the same group, of which there were 1563 of identified food items. Based on the average of monthly percentages of feeding records for different food items (Fig. 2), the langurs had a broadly similar diet during the 2 study periods (Z = -0.169, n=7, p=0.866). Leaves accounted for 53–71% of the diet, and young leaves were by far the most important in the diet (Fig. 2). Although fruits and seeds constituted a relatively small percentage of the langurs' diet, there was marked variation in the species of fruit and seed foods consumed between the 2 study periods. During 2003–2004, langurs fed mainly on the fruits of *Ficus nervosa*, *F. microcarpa*, *Securidaca inappendiculata*, and *Tetrastigma cauliflorum* (82% of fruit feeding records), as well as the seeds of *Pithecellobium clypearia*, *Bauhinia* sp., *Acacia pennata*, and *Wrightia pubescens* (99% of seed feeding records). During 2005–2006, 69% of observed fruit-feeding came from *Clausena anisum*, *Canthium*

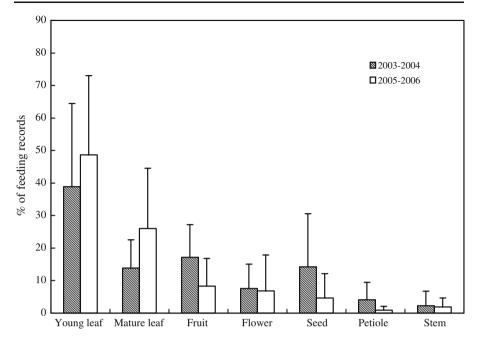


Fig. 2 Overall pattern of use of different plant parts by François' langurs in the Nonggang study site during 2003–2004 and 2005–2006.

dicoccum, Ficus gibbosa, F. nervosa, and Sinosideroxylon pedunculatum and langurs fed only on the seeds of Pithecellobium clypearia and Wrightia pubescens.

Langurs at Nonggang had a comparable number of species in their diet but ate different species during the 2 study periods. Of 76 plant species eaten during 2003–2004, 40 species were not eaten during 2005–2006, accounting for 24% of the diet. Of 56 species eaten during 2005–2006, 20, accounting for 25% of the diet, were not consumed during 2003–2004. There was also marked difference in the percentages of feeding records for plant species between the 2 study periods. Of the top 10 food species, only 3 species, *Pithecellobium clypearia*, *Ficus nervosa*, *Canthium dicoccum*, were present in the list of top 10 food species during both study periods (Table I).

Though the langurs consumed a large number of plant species during both study periods, a large proportion of the total diet (54–62%) came from only 10 species (Table I). Only 3 of the top 10 food tree species (*Pithecellobium clypearia*, *Ficus microcarpa*, *Clausena anisum*) belonged to the 10 most predominant tree species in the Nonggang vegetation plots (Tables I and II), indicating that the majority of the langurs' diet was based on less abundant tree species.

Seasonal Changes in Abundance and Use of Food Items

At Nonggang, the abundance of young leaves, fruits, and flowers showed similar monthly changes between the 2 study periods, with lower abundance in the dry season months than in the rainy season months (Fig. 3). There were clear seasonal

changes in the diet of Nonggang group during the 2 study periods (Fig. 4). The consumption of young leaves showed significantly seasonal changes in the 2 study periods (2003–2004: Z = -2.739, p=0.004; 2005–2006: Z = -2.373, p=0.017), being lower in the dry season than in the rainy season (Fig. 4). The consumption of young leaves correlates positively with their abundance (2003–2004: $r_s = 0.955$, n=11, p<0.001; 2005–2006: $r_s = 0.865$, p<0.001). However, there was marked interannual variation in dietary shift in the dry season. During 2003–2004, seed (Z = -2.872, p=0.004) and petiole (Z = -2.298, p=0.030) consumption varied significantly according to seasons, and was higher in the dry season. Seeds, in particular, made up the majority of the diet between December 2003 and February 2004, and were main fallback foods in the dry season. The consumption of young leaves and seeds was correlates significantly negatively ($r_s = -0.925$, n=11, p < 0.001). However, mature leaves accounted for the majority of the dry season diet during 2005–2006 (seasonal comparison: Z = -2.739, p=0.004). There is a significant and negative relationship between young leaf consumption and mature leave consumption ($r_s = -0.827$, n=11, p=0.002). Although langurs fed on more seeds in the dry season during 2005–2006 (Fig. 4, season comparison: Z = -2.115, p=0.034), the magnitude of variability was smaller than during 2003–2004. Fruit consumption did not show significant seasonal variation during the 2 study periods (2003-2004; Z = -0.365, p=0.792; 2005-2006; Z = -0.548, p=0.662). As with fruits, little seasonal variation occurred in flower consumption (2003–2004: Z =-1.290, p=0.247; 2005–2006: Z = -1.869, p=0.082). There is no significant relationship between the consumption and the abundance of fruits (2003-2004: $r_{\rm s} = 0.483, n=11, p=0.132; 2005-2006: r_{\rm s} = 0.137, p=0.688$) and flowers (2003-2004: $r_s = 0.207$, n=11, p=0.541; 2005–2006: $r_s = 0.029$, p=0.932) during the 2 study periods.

Intersite Variation in Forest Composition

Of 312 trees sampled in the 13 vegetation plots at Nonggang, there were 56 species belonging to 30 families. At Fusui we recorded 91 trees in 16 families and 30 species. There were marked differences in forest composition and structure between the 2 study sites. There was no overlap in the 10 dominant tree species in the 2 study sites (Table II). Mean DBH and density of dominant tree species were significantly greater in Nonggang than in Fusui (mean DBH: Z = -3.781, $n_1 = 10$, $n_2 = 10$, p < 0.001; density: Z = -2.962, $n_1 = 10$, $n_2 = 10$, p = 0.002).

Intersite Variation in Diet

We collected 2584 feeding records in Fusui and identified 2501 food items therein. Based on the average of monthly percentages of feeding records for different food items, the Fusui group had dietary pattern similar to the Nonggang group (Z = 0.314, n=6, p=0.753), and young leaves accounted on average for 65% of monthly feeding records (Fig. 5). Moreover, young leaves contributed the bulk of monthly diet of the Fusui group almost year-around (Fig. 6).

There is considerable variation in the plant species that were most important to both langur groups (Table I). In the Fusui group, the top 10 food species accounted

able I The top 10 plant species consumed by François' langurs during 2 study periods at Nonggang and Fusui study sites. The top food species were ranked accord	sed according to the
ercentage of feeding records for them among total feeding records (underline)	

Table 1 The top 10 plant species consumed by François' langurs during 2 study periods at Nonggang and Fusui study sites. The top food species were ranked according to the percentage of feeding records for them among total feeding records (underline)	t consumed by Franço them among total fee	is' langurs duri ding records (ng 2 study perioc underline)	ls at Nonggang and Fusui	i study site	s. The top food spe	scies were ranked accordii	ng to the
Species	Family	Life form	2003–2004			2005-2006		
			Parts eaten	No. of months used	% (F)	Parts eaten	No. of months used	% (F)
Nonggang								
Pithecellobium clypearia	Mimosaceae	Tree	YL,ML,S	9	13.82	YL,ML,FR,S	6	7.82
Ficus nervosa	Moraceae	Tree	YL,ML,FR	11	9.72	YL,ML,F,FR	11	9.39
Garcinia paucinervis	Guttifceae	Tree	Ρ	9	6.28	Ρ	3	0.5
Sinosideroxylon pedunculatum	Sapotaceae	Tree	ΥL	5	5.94	YL,FR	4	2.32
Ficus microcarpa	Moraceae	Tree	YL,ML	4	5.46	λΓ	3	0.5
Miliusa chumi	Annonaceae	Tree	YL,ML,F	5	5.31			
Securidaca inappendiculata	Polygalaceae	Vine	YL,ML,FR	4	5.19			
Bauhinia sp.	Caesalpiniaceae	Vine	YL,S	4	4.59	ΥL	1	0.5
Canthium dicoccum	Rubiaceae	Tree	YL.ML,F	6	3.41	YL.ML,F,FR	7	5.76
Tirpitzia ovoidea	Linaceae	Tree	YL,F	5	2.5	YL,ML,F	6	1.75
Aristolochia longgangensis	Aristolochiaceae	Vine				YL,ML,ST	6	5.94
Embelia scandens	Myrsinaceae	Tree	YL,ML	4	0.72	YL,ML	8	5.57
Ventilago calyculata	Rhamnaceae	Vine				YL,ML,F,FR	8	4.57

4.26	4.13	3.5	3.32	54.26		10.38	6.56	4.52	4.24	3.13	3.04	2.01	1.48	1.28	1.23	37.86	
							- 1										
8	6	8	2			12	12	6	С	Г	10	11	8	4	8		
YL,ML,FR	YL,ML	YL,ML,F,FR,S	FR			YL,ML	YL,ML,S	YL,ML,FR,F	YL,ML,FR,S	YL,ML,S	YL,ML,FR,F	YL,ML	YL,ML	YL,ML	YL,ML,FR		
2.14	0.69	1.81		62.22													
YL.ML.FR,P 6	r/L,ML,S 5	YL,ML,F,S 5															-
						Ð	Ð	Ð	Ð		Ð	e	Ð	Ð	0		
Tre	Vin	Tree	Tre			Tre	Tree	Tre	Tre		Tre	Vin	Tre	Tree	Tre		
Moraceae	Papilionaceae	Apocynaceae	Rutaceae			Ulmaceae	Rubiaceae	Lauraceae	Tiliaceae	Vine	Pittosporaceae	Sabiaceae	Moraceae	Moraceae	Moraceae		
Ficus galberrima	Pueraria thunbergiana	Wrightia pubescens	Clausena anisum	Sum of top 10 food species	Fusui	Celtis sinesis	Indocalamus calcicolus	Letsia glutinosa	Pistacia weinmanni folia	Udentified vine	Pittosporum tobira	Meliosma henryi	Ficus virens	Ficus parvifolia	Ficus lacor	Sum of top 10 food species	

^a Parts eaten: YL, young leaf; ML, mature leaf; FR, fruit; S, seed; F, flower; P, petiole; ST, stem; ${}^{b}\%(F)$: percentage of total feeding records;

Variability in Diet of Trachypithecus francoisi

Species	Family	Density (individuals/ha)	Mean DBH (cm)	Dominance
Nonggang				
Deutzianthus tonkinensis	Euphorblaceae	96.9	20.4	1.1638
Bischofia javanica	Euphorblaceae	56.9	22.2	1.0325
Clausena anisum	Rutaceae	16.9	19.7	0.5301
Cleistanthus saichikii	Euphorblaceae	20.0	15.4	0.5240
Litsea monopetala	Annonaceae	26.2	18	0.4821
Pithecellobium clypearia	Mimosaceae	10.8	25.3	0.4445
Ficus fistulosa	Moraceae	13.8	18.6	0.4397
Dracontomelom duperreanum	Anacardiaceae	9.2	44.9	0.4126
Burretiodendron hsienmu	Tiliaceae	15.4	16.1	0.3576
Ficus microcarpa	Moraceae	10.8	16.2	0.3422
Fusui				
Litsea glutinosa	Lauraceae	33.3	5.7	1.0433
Celtis sinensis	Ulmaceae	5.0	6.8	0.3658
Tilia tuan	Tiliaceae	5.0	6.7	0.3646
Platycarya strobilacea	Juglandaceae	11.7	9.7	0.3340
Gosampinus malabarica	Bombacaceae	5.0	5.8	0.3294
Radermachera sinica	Bignoniaceae	8.3	7.2	0.3184
Chukrasia cinerascens	Meliaceae	5.0	6.6	0.2470
Phyllanthus emblica	Euphorblaceae	3.3	6.0	0.2323
Psidium guajava	Myrtaceae	3.3	7.3	0.2301
Pistacia weinmannifolia	Anacardiaceae	6.7	5.7	0.1654

Table II Mean height, mean DBH, and dominance of the top 10 tree species in vegetation plots in Nonggang and Fusui study sites^a

^a Species are presented in order of dominance

for only 38% of total feeding records, and were completely different from those eaten by the Nonggang group. However, as for the Nonggang group, only 3 tree species (*Celtis sinesis, Letsia glutinosa, Pistacia weinmannifolia*) among the top 10 food species eaten by the Fusui group belonged to the 10 most dominant tree species in the Fusui vegetation plots (Tables I and II).

Discussion

Young leaves contributed the highest proportion of the annual diet for François' langurs at Nonggang and Fusui Nature Reserves, Guangxi Province. For the Nonggang group, the consumption of young leaves correlates positively with their abundance during both study periods. These findings are similar to those of Hu (2007), who found that young leaves accounted for 43% of the annual diet of François' langurs at Mayanghe Nature Reserve, Guzhou Province, and that the proportion of young leaves in the diet correlate significantly with young leaf

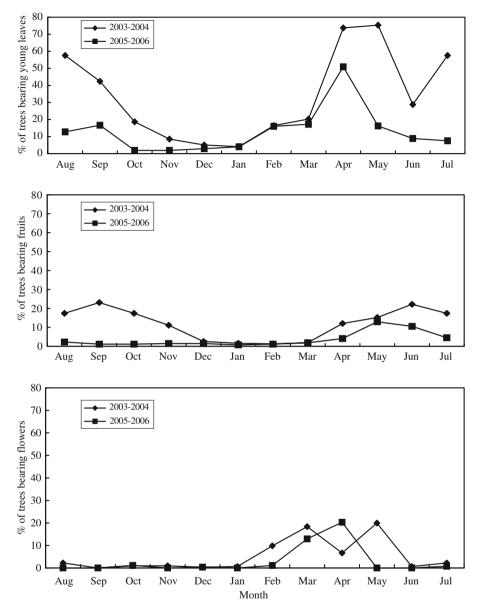


Fig. 3 Monthly abundance of young leaves, fruits, and flowers in Nonggang study site during 2003–2004 and 2005–2006.

availability. Although phenology data were not available for the Fusui study site, young leaves were still preferred foods for langurs, as shown by the predominance of young leaves in most months.

Mature leaves are abundant and essentially available, but rich in cellulose and poor in nutrition (Richard 1985). They usually serve as fallback foods for primates

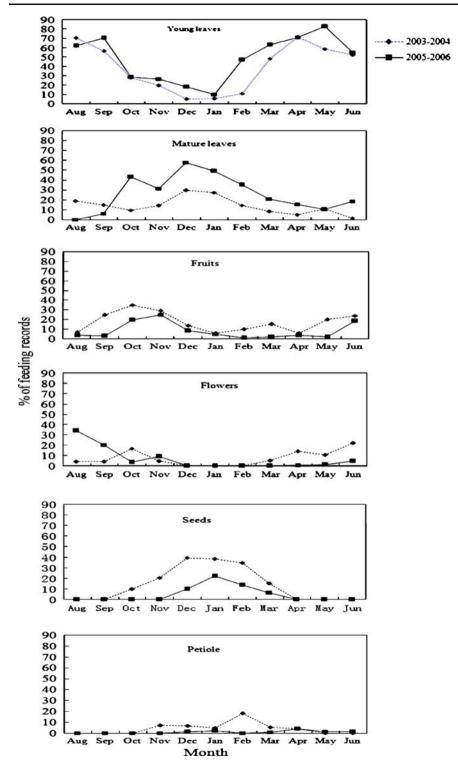


Fig. 4 Monthly percentage of feeding records devoted to different food items in the diet of François' langurs during 2003–2004 and 2005–2006.

during periods of preferred food scarcity (Lambert 2007; Marshall and Wrangham 2007). The fact that François' langurs consumed mature leaves in large quantities only when young leaves became scarcer during the lean season both in our study sites and at Mayanghe Nature Reserve (Hu 2007) suggests that this is also true for langurs.

Although we did not test the relationship between seed consumption and seed availability, seeds clearly were important supplementary foods for langurs in the dry season, when young leaves and fruits were scarce. Seeds are rich in fats and starch, and form one of the most important energy resources for primates (Richard 1985). They can provide alternative high-quality foods during the seasonal scarcity of other important resources in the seasonal rain forests of the karst regions. Many researchers have reported that primates consume seeds in large quantities during the lean period for preferred foods (Kaplin *et al.* 1998; Poulsen *et al.* 2001; Strier 1999). However, seed abundance varies substantially year to year because the phenology of seed-producing plants differs annually, which seems likely to influence not only the consumption of specific species, but also seed

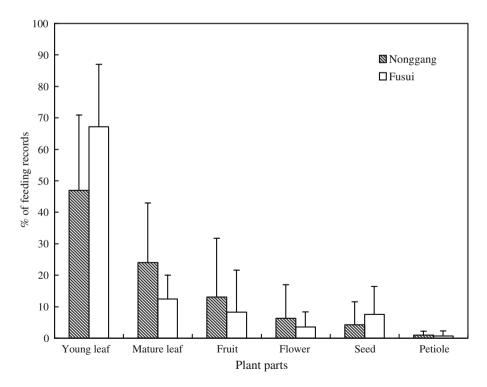


Fig. 5 Overall pattern of use of different plant parts by François' langurs in Nonggang and Fusui study sites.

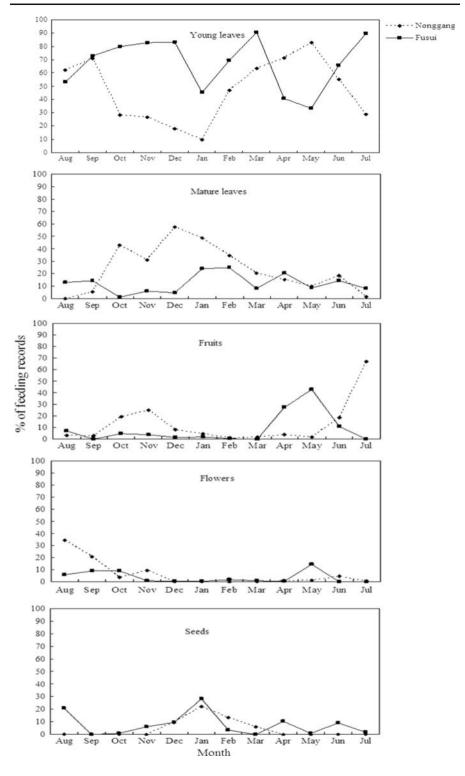


Fig. 6 Monthly percentage of feeding records for different food items for François' langurs in Nonggang and Fusui study sites.

consumption by langurs. For example, one can attribute the decrease of *Bauhinia sp.* in the langur diet in 2005–2006 to the failure of that species to seed during that time (Q. H. Zhou, *pers. obs.*). Data on the phenology of all seed-producing plants eaten by langurs are needed to examine the interannual variation in seed consumption.

The Nonggang group significantly increased petiole consumption during the 2003–2004 dry season. This may be related to water requirements because petioles have relatively higher moisture than the lamina (Waterman and Kool 1994) and the 2003–2005 study period was the driest year in the last 50 yrs with very little rainfall during the dry season (Zhou *et al.* 2006).

We also documented considerable variation in plant species consumed by 2 widely separated study groups. Much of this variation probably reflects differences in forest composition between the 2 study sites. At Fusui Nature Reserve, human activities, e.g., sugar cane plantation and firewood cutting, have led to large-scale forest clearance and fragmentation (Li and Rogers 2005), which has a significant effect on forest composition (Arroyo-Rodríguez and Mandujano 2006; Laurance et al. 2000). We found marked differences in species composition, density, and mean DBH of dominant tree species between the 2 study sites, which may explain the variation in the consumption of plant species by the langurs. For example, Pithecellobium clypearia, the second major food species in Nonggang, is one of 10 most dominant tree species in that study site, but did not occur in the Fusui vegetation plots. However, our study indicated that François' langurs did not select favored foods based on the abundance of the species in the habitat in either study site. Researchers have reported similar findings for other colobines, e.g., Trachypithecus johnii (Oates et al. 1980), Presbytis melalophos (Bennett 1983), and T. leucocephalus (Li et al. 2003).

In conclusion, our results suggest that François' langurs exhibited a comparable dietary pattern both temporally and geographically, with a preference for young leaves, and selection in the species from which foods are chosen. However, there were considerable interannual and intersite differences in species composition of the langur diet, which was probably related to differences in phenology and forest composition.

Acknowledgments This study was sponsored by National Nature Science Foundation of China (no. 30230080, 39960015, 30560023, 30860050), CAS Innovative Research International Partnership Project (CXTDS2005-4), CAS 100 Talent Programme, Excellent Young Teacher Project of Education Ministry of China and Monitoring and Conservation of Langur Project of National Forestry Administration of China, BP Conservation Programme (Bronze Award, 2003, UK), the Ecology PhD Construction Fund of Guangxi (XKY2006ZD01), and Project of Creative Team from Colleges and Universities in Guangxi. The Guangxi Forestry Bureau, Nonggang Nature Reserve Administration Bureau, and the Fusui Rare Animal Protection Station supported the fieldwork. We also acknowledge the critical comments of anonymous reviewers and Dr. J. Setchell.

References

- Altmann, J. (1974). Observational study of behavior: sampling methods. Behaviour, 49, 227-262.
- Arroyo-Rodríguez, V., & Mandujano, S. (2006). Forest fragmentation modifies habitat quality for *Alouatta palliata*. *International Journal of Primatology*, 27, 1079–1096.
- Bennett, E. L. (1983). The banded langur: Ecology of a colobine in a West Malaysian rain forest. PhD thesis, University of Cambridge, England.
- Bicca-Marques, J. C. (2003). How do howler monkeys cope with habitat fragmentation? In L. K. Marsh (Ed.), *Primates in fragments: Ecology in conservation* (pp. 283–303). New York: Kluwer Academic/ Plenum.
- Britt, A., Randriamandratonirina, N. J., Glasscock, K. D., & Iambana, B. R. (2002). Diet and feeding behaviour of *Indri indri* in a low-altitude rain forest. *Folia Primatologica*, 73, 225–239.
- Brower, J. E., Zar, J. H., & von Ende, C. N. (1990). Field and laboratory methods for general ecology. Dubuque, IA: William C. Brown.
- Campbell, C., Fuentes, A., MacKinnon, K., Panger, M., & Bearder, S. (2007). Primates in perspective. Oxford: Oxford University Press.
- Chapman, C. A., & Chapman, L. J. (1999). Implications of small scale variation in ecological conditions for the diet and density of red colobus monkeys. *Primates*, 40, 215–232.
- Chapman, C. A., Chapman, L. J., & Gillespie, T. R. (2002). Scale issues in the study of primate foraging: red colobus of Kibale National National Park. *American Journal of Physical Anthropology*, 117, 349– 363.
- Chapman, C. A., Wasserman, M. D., & Gillespie, T. R. (2006). Behavioral patterns of colobus in logged and unlogged forests. In N. E. Newton-Fisher, H. Notman, V. Reynolds & J. D. Paterson (Eds.), *Primates of western Uganda* (pp. 373–390). New York: Springer.
- Estrada, A., Juan-Solano, S., Martínez, T. O., & Coates-Estrada, R. (1999). Feeding and general activity patterns of a howler monkey (*Alouatta palliata*) troop in a forest fragment at Los Tuxtlas, Mexico. *American Journal of Primatology*, 48, 167–183.
- Groves, C. (2001). Primate taxonomy. Washington, DC: Smithsonian Institution Press.
- Guangxi Forestry Department. (1993). Nature reserves in Guangxi. Beijing: China Forestry Publishing House.
- Guo, S. T., Li, B. G., & Watanabe, K. (2007). Diet and activity budget of *Rhinopithecus roxellana* in the Qinling Mountains, China. *Primates*, 48, 268–276.
- Hanya, G., Noma, N., & Agetsuma, N. (2003). Altitudinal and seasonal variations in the diet of Japanese macaques in Yakushima. *Primates*, 44, 51–59.
- Harris, T. R., & Chapman, C. A. (2007). Variation in diet and ranging of black and white colobus monkeys in Kibale National Park, Uganda. *Primates*, 48, 208–221.
- Hu, G. (2007). Socioecology and behavioral flexibility of François langur (Trachypithecus francoisi) in Mayanghe Nature Reserve, Southerwest China. PhD thesis, The Australian University, Canberra.
- Huang, C. M. (2002). The white-headed langur in China. Guilin: Guangxi Normal University Press.
- Huang, C. M., Wu, H., Zhou, Q. H., Li, Y. B., & Cai, X. W. (2008). Feeding strategy of François' langur and white-headed langur at Fusui, China. *American Journal of Primatology*, 70, 320–326.
- Huang, Z. H., Zhou, Q. H., Li, Y. B., Wei, X. S., Wei, H., & Huang, C. M. (2007). Daily activity pattern and time budget of François' langur (*Trachypithecus francoisi*) in Longgang Nature Reserve. *China. Acta Zoologica Sinica*, 53, 589–599. (in Chinese).
- Kaplin, B. A., Munyaligoga, V., & Moermond, T. C. (1998). The influence of temporal changes in fruit availability on diet composition and seed handling in blue monkeys (*Cercopithecus mitis doggetti*). *Biotropica*, 30, 36–37.
- Lambert, J. E. (2007). Seasonality, fallback strategies, and natural selection: a chimpanzee and Cercopithecoid model for interpreting the evolution of hominin diet. In P. S. Unger (Ed.), *Evolution* of the human diet: The known, the unknown and the unknowable (pp. 324–343). Oxford: Oxford University Press.
- Laurance, W. F., Delamônica, P., Laurance, S. G., Vasconcelos, H. L., & Lovejoy, T. E. (2000). Rainforest fragmentation kills big trees. *Nature*, 404, 836.
- Li, Y. M. (2006). Seasonal variation of diet and food availability in a group of Sichuan Snub-nosed monkeys in Shennongjia Nature Reserve, China. *American Journal of Primatology*, 68, 217–233.
- Li, Z. Y., & Roger, M. E. (2005). Are limestone hills a refuge or essential habitat for white-headed langurs in Fusui, China? *International Journal of Primatology*, 26, 437–452.

- Li, Z. Y., Wei, Y., & Rogers, E. (2003). Food choice of white-headed langurs in Fusui, China. International Journal of Primatology, 24, 1189–1205.
- Li, Y. B., Huang, C. M., Ding, P., Tang, Z., & Wood, C. (2007). Dramatic decline of François' langur Trachypithecus françoisi in Guangxi Province, China. Oryx, 41, 1–6.
- Li, Y. B., Huang, C. M., Huang, Z. H., & Zhou, Q. H. (2008). Diet diversity of a group of francois' langur (*Trachypithecus francoisi*) in Fusui Reserve: preliminary study. *Journal of Guangxi Normal* University: Nature Science Edition, 26, 96–99. (in Chinese).
- Luo, Y., Chen, Z. R., & Wang, S. X. (2000). Observations on the food habit of *Presbytis francoisi* in Mayanghe region, Guizhou Province. *Chinese Journal of Zoology*, 35, 44–49. (in Chinese).
- Marshall, A. J., & Wrangham, R. W. (2007). Evolutionary consequences of fallback foods. *International Journal of Primatology*, 28, 1219–1235.
- Oates, J. F. (1994). The nature history of African colobines. In A. G. Davies & J. F. Oates (Eds.), *Colobine monkeys: Their ecology, behaviour and evolution* (pp. 75–128). Cambridge, UK: Cambridge University Press.
- Oates, J. F., Waterman, P. G., & Choo, G. M. (1980). Food selection by the south Indian leaf-monkey, *Presbytis johnii*, in relation to leaf chemistry. *Oecologia*, 45, 45–56.
- Olupot, W. (1998). Long-term variation in mangabey (*Cercocebus albigena johnstoni* Lydekker) feeding in Kibale National Park, Uganda. *African Journal of Ecology*, 36, 96–101.
- Poulsen, J. R., Clark, C. J., & Smith, T. B. (2001). Seasonal variation in the feeding ecology of the greycheeked mangabey (*Lophocebus albigena*) in Cameroon. *American Journal of Primatology*, 54, 91– 105.
- Richard, A. F. (1985). Primate in nature. New York: W. H. Freeman.
- Shu, Z. M., Zhao, T. L., & Huang, Q. C. (1988). Vegetation survey in Nonggang Nature Reserve. *Guangxi Botany* (Supplement 1), 185–214 (in Chinese).
- Strier, K. B. (1999). Primate behavioral ecology. Needham Heights, MA: Allyn & Bacon.
- Tsuji, Y., Fujita, S., Sugiura, H., Saito, C., & Takatsuki, S. (2006). Long-term variation in fruiting and the food habits of wild Japanese macaques on Kinkazan island, northern Japan. *American Journal of Primatology*, 68, 1068–1080.
- Tutin, C. E. G. (1999). Fragmented living: Behavioural ecology of primates in a forest fragment in the Lopé Reserve, Gabon. *Primates*, 40, 249–265.
- Waterman, P. G., & Kool, K. M. (1994). Colobine food selection and plant chemistry. In A. G. Davies & J. F. Oates (Eds.), *Colobine monkeys: Their ecology, behaviour and evolution* (pp. 251–284). Cambridge, UK: Cambridge University Press.
- Yeager, C. P., & Kool, K. (2000). The behavioral ecology of Asian colobines. In P. F. Whitehead & C. J. Jolly (Eds.), *Old world monkeys* (pp. 497–521). Cambridge, UK: Cambridge University Press.
- Zhou, Q. H., Wei, F. W., Li, M., Huang, C. M., & Luo, B. (2006). Diet and food choice of *Trachypithecus francoisi* in the Nonggang Nature Reserve, China. *International Journal of Primatology*, 27, 1441–1460.